

Results for the Six Months Ended 30 June 2023*

2 August 2023

*Unaudited



Forward looking statements

This document contains statements, estimates or projections that constitute "forward-looking statements" concerning the financial condition, performance, results, guidance and outlook, dividends, consequences of mergers, acquisitions, joint ventures, and divestitures, including the proposed joint venture with Aboitiz Equity Ventures Inc. (AEV) and acquisition of Coca-Cola Beverages Philippines, Inc. (CCBPI), strategy and objectives of Coca-Cola Europacific Partners plc and its subsidiaries (together CCEP or the Group). Generally, the words "ambition", "target", "aim", "believe", "expect", "intend", "estimate", "anticipate", "project", "plan", "seek", "may", "could", "would", "should", "might", "will", "forecast", "outlook", "guidance", "possible", "potential", "predict", "objective" and similar expressions identify forward-looking statements, which generally are not historical in nature.

Forward-looking statements are subject to certain risks that could cause actual results to differ materially from CCEP's historical experience and present expectations or projections. As a result, undue reliance should not be placed on forward-looking statements, which speak only as of the date on which they are made. These risks include but are not limited to:

1. those set forth in the "Risk Factors" section of CCEP's 2022 Annual Report on Form 20-F filed with the SEC on 17 March 2023 and as updated and supplemented with the additional information set forth in the "Principal Risks and Risk Factors" section of this document;

2. risks and uncertainties relating to the global supply chain, including impact from war in Ukraine and increasing geopolitical tension including in the Asia Pacific region, such as the risk that the business will not be able to guarantee sufficient supply of raw materials, supplies, finished goods, natural gas and oil and increased state-sponsored cyber risks;

3. risks and uncertainties relating to the global economy and/or a potential recession in one or more countries, including risks from elevated inflation, price increases, price elasticity, disposable income of consumers and employees, pressure on and from suppliers, increased fraud, and the perception or manifestation of a global economic downturn;

4. risks and uncertainties relating to potential global energy crisis, with potential interruptions and shortages in the global energy supply, specifically the natural gas supply in our territories. Energy shortages at our sites, our suppliers and customers could cause interruptions to our supply chain and capability to meet our production and distribution targets;

5. risks and uncertainties relating to potential water use reductions due to regulations by national and regional authorities leading to a potential temporary decrease in production volume; and

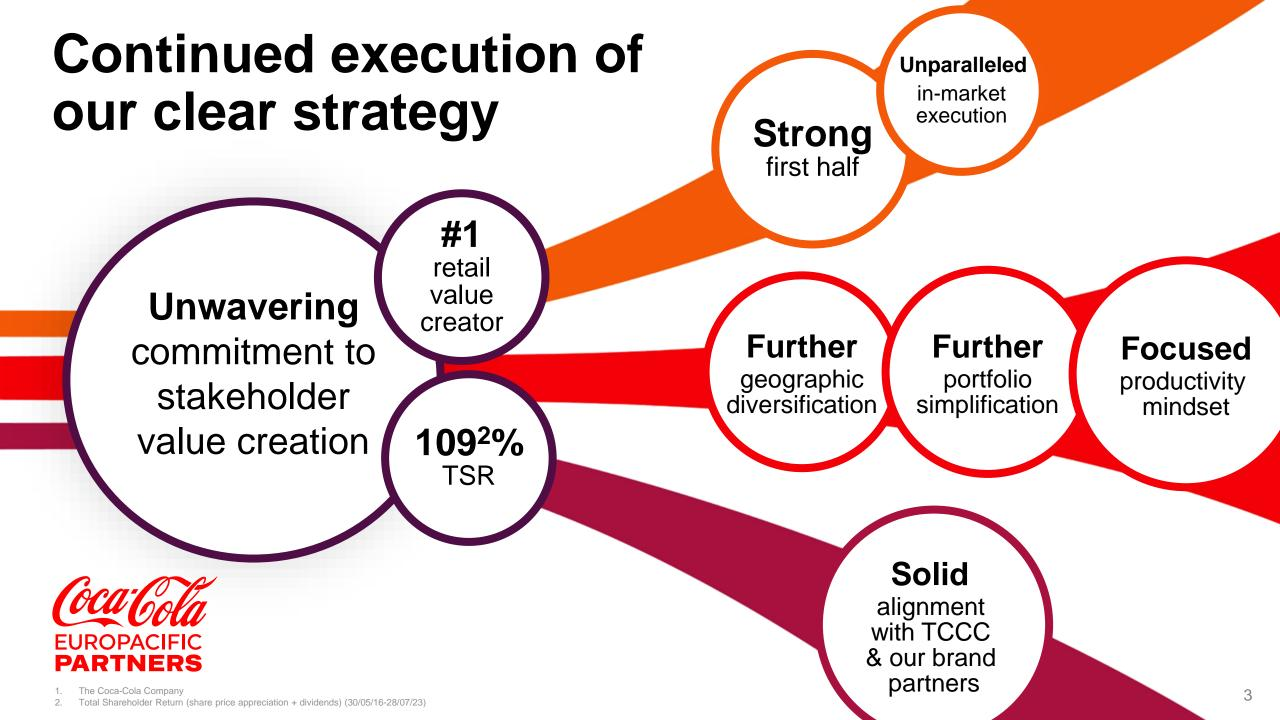
6. risks and uncertainties relating to the proposed joint venture with AEV and acquisition of CCBPI, including the risk that the proposed transactions may not be consummated on the currently contemplated terms or at all, or that our integration of CCBPI's business and operations may not be successful or may be more difficult, time consuming or costly than expected.

Due to these risks, CCEP's actual future financial condition, results of operations, and business activities, including its results, dividend payments, capital and leverage ratios, growth, including growth in revenue, cost of sales per unit case and operating profit, free cash flow, market share, tax rate, efficiency savings, achievement of sustainability goals, including net zero emissions and recycling initiatives, capital expenditures, the results of the acquisition of the minority share of our Indonesian business, our agreements relating to and results of the proposed joint venture with AEV and acquisition of CCBPI, and ability to remain in compliance with existing and future regulatory compliance, may differ materially from the plans, goals, expectations and guidance set out in forward-looking statements. These risks may also adversely affect CCEP's share price. Additional risks that may impact CCEP's future financial condition and performance are identified in filings with the SEC which are available on the SEC's website at www.sec.gov. CCEP does not undertake any obligation to publicly update or revise any forward-looking statements, whether as a result of new information, future events, or otherwise, except as required under applicable rules, laws and regulations. Any or all of the forward-looking statements contained in this filing and in any other of CCEP's public statements may prove to be incorrect.

Reconciliation & definition of alternative performance measures

The following presentation includes certain alternative performance measures, or non-GAAP performance measures. Refer to our Unaudited Results for the Second Quarter & Half Year Ended 30 June 2023, issued on 2 August 2023, which details our non-GAAP performance measures and reconciles, where applicable, our 2023 and 2022 results as reported under IFRS to the non-GAAP performance measures included in this presentation. This presentation also includes certain forward looking non-GAAP financial information. We are not able to reconcile forward looking non-GAAP performance measures to reported GAAP measures without unreasonable efforts because it is not possible to predict with a reasonable degree of certainty the actual impact or exact timing of items that may impact comparability.





Agenda

- Strong first half
- Proposed acquisition of Coca-Cola Beverages Philippines
- Closing remarks







H1: Key messages



Strong first half, volume supporting great top & bottom-line growth



Raising full year guidance



Continued to invest in the business for growth



Supported by highly engaged colleagues

Great People, Great Service, Great Beverages

GREAT PEOPLE

Highly engaged colleagues in an inclusive & diverse workplace

GREAT SERVICE

Invested in our supply chain & digital capabilities to maintain our high level of customer service

GREAT BEVERAGES

Created excitement through innovation in our core portfolio & entry into ARTD









Strategic portfolio choices

Further simplification & alignment with TCCC

Beam Suntory in Australia (partnership to run until 30 June 2025¹)

ARTD attractive & dynamic category, complementary to core business

CCEP to launch new & scalable ARTD offerings aligned with TCCC²

Maximising extensive knowledge (>16 years)

Capri Sun in Europe (partnership to end during 2024)

> Enables CCEP to focus even more on growing within its priority categories

Business today margin dilutive

Insignificant impact to CCEP volume, revenue & operating profit





Done sustainably, for a better shared future

Progressed our packaging initiatives

Invested in sustainable technology & electric vehicles

Created new sustainability partnerships

Maintained recognition as an industry leader in sustainability



CLIMATE WATER







H1: Performance highlights

STRONG TOP-LINE

Volume¹ **+1.0%** (inc. Europe +2.5%)

Revenue/UC² +10.0%

Revenue² +10.5%



Operating profit² +13.0%

FCF4 **€850M**

NARTD

- In-store +10bps
- Online +90bps

A WINNING WITH CUSTOMERS

#1 customer value creator³

Maintaining high customer service levels

Fantastic activation

On track to close out FY21-FY23 efficiency programmes

RAISING FY GUIDANCE⁵

Revenue: comparable growth of **8-9%**

Operating profit: comparable growth of **12-13%**

FCF⁴: at least **€1.7bn**



1. Comparable vs 2022; non-GAAP performance measure - refer to slide 2

2. Comparable & FX-neutral vs 2022; non-GAAP performance measure - refer to slide 2

3. External date sources: Nielsen & IRI P6 YTD

4. Non-GAAP performance measure - refer to slide 2

5. The outlook for FY23 reflects our current assessment of market conditions. Unless stated otherwise, guidance is on a comparable & FX-neutral basis. FX is expected to decrease FX-neutral guidance by approximately 200 basis points for the full year

H1: Financial summary

			€		کی ک
€9.0bn¹ up 10.5% ²	up 9.0% ²	€1.2bn¹ up 13.0% ²	€1.85 ¹ up 17.0% ²	€850m	€0.67
REVENUE	COGS/UC	OPERATING PROFIT	EARNINGS PER SHARE ³	FCF ⁴	DIVIDEND PER SHARE ⁵

1. Comparable (non-GAAP performance measure - refer to slide 2)

2. Comparable and Fx-neutral (non-GAAP performance measure - refer to slide 2)

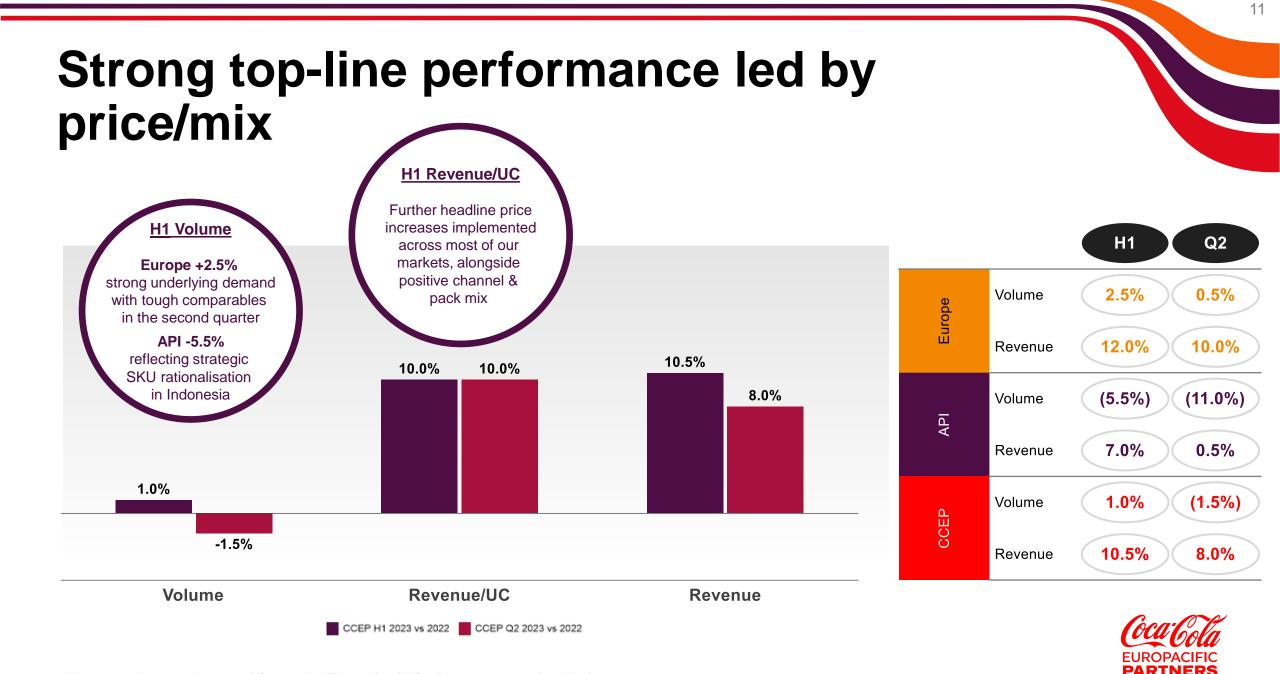
3. Comparable diluted Earnings per share (non-GAAP performance measure - refer to slide 2)

4. Non-GAAP performance measure - refer to slide 2

5. 25 April 2023 declared first half interim dividend of €0.67 dividend per share, paid 25 May 2023



10



Y23: Raising guidance eflects current assessment of market conditions	
Revenue: comparable growth of 8-9% ^{1,2} (raised)	
Cost of sales per unit case: comparable growth of ~8% ^{1,2} (unchanged)	
Operating profit: comparable growth of 12-13% ^{1,2} (raised)	0
Comparable effective tax rate: ~24% ^{1,2} (updated)	
Dividend payout ratio: c.50% ³ (unchanged)	ڒؖڲٙ
Free cash flow: at least €1.7bn ² (raised)	
Capex: 4-5% of revenue ⁴ (unchanged)	
ess stated otherwise, guidance is on a comparable & FX-neutral basis. FX is expected to decrease FX-neutral guidance by approximately 200 basis points for the full year -GAAP performance measure - refer to slide 2 dends subject to Board approval uding payment of principal on lease obligations	EUROPA PARTA

12

Agenda

- Strong first half
- Proposed acquisition of Coca-Cola Beverages Philippines
- Closing remarks







13

Proposed acquisition of Coca-Cola Beverages Philippines (CCBPI)

- Strategic rationale
- CCBPI business & local market dynamics
- Transaction overview
- Aboitiz Equity Ventures, valued local partner
- Governance
- Next steps





14

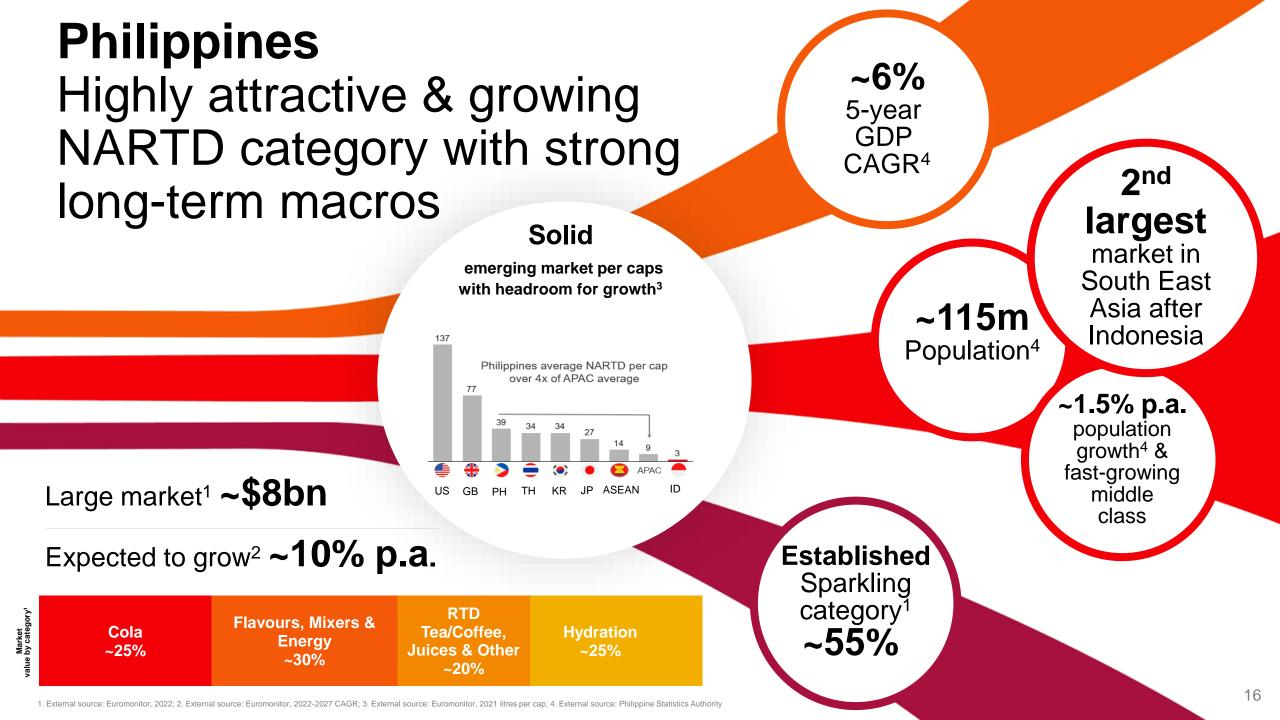
Strategic rationale: a great next step



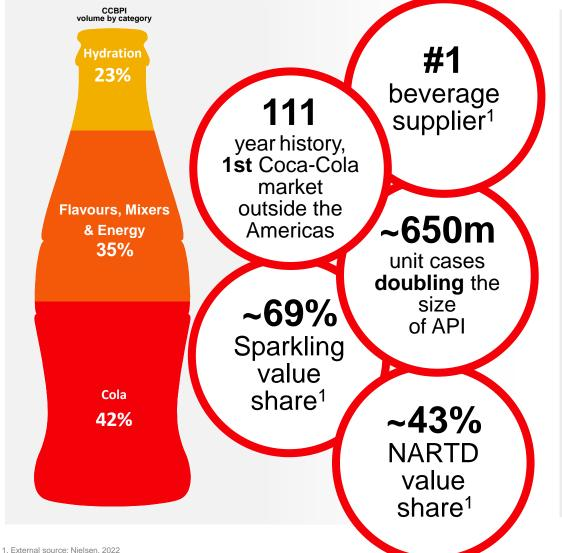
Further diversification opportunity, underpinning our mid-term objectives Acquiring a majority stake in an established & well-run business in a highly attractive & growing market Opportunity to leverage best practice & talent, including supporting our transformation journey in Indonesia Strong local partner with a shared focus on people, sustainability & a long-term mindset

Further strengthens our relationship with The Coca-Cola Company

Solidifies our position as the largest Coca-Cola bottler globally by <u>both</u> revenue & volume



Coca-Cola Beverages Philippines A well-run business with a solid track record



пIJ[Solid financial performance Large supply chain footprint, **19** manufacturing plants Âġ ~1m outlets m ~9k highly engaged colleagues A A Solid sustainability credentials

17

Opportunity to leverage best practice sharing & talent



Even more diverse culture, providing more opportunity for our people to grow



Ability to leverage proven integration & value creation capabilities



Benefits of scale through digital, technology, procurement, sustainability etc.



Supporting our transformation journey in Indonesia





Transaction overview



- Acquiring a majority stake
- EV¹ of \$1.8bn on a debt free cash free basis
- Attractive & growing: FY22² Revenue ~\$1.7bn, PBT ~\$90m

Great deal for our shareholders, best use of our cash

Immediately EPS accretive

Enabled by our strong & flexible balance sheet

Modest impact on our leverage

Strong growth plans aligned with The Coca-Cola Company

Strong local partner Leading conglomerate in South East Asia



aboitiz

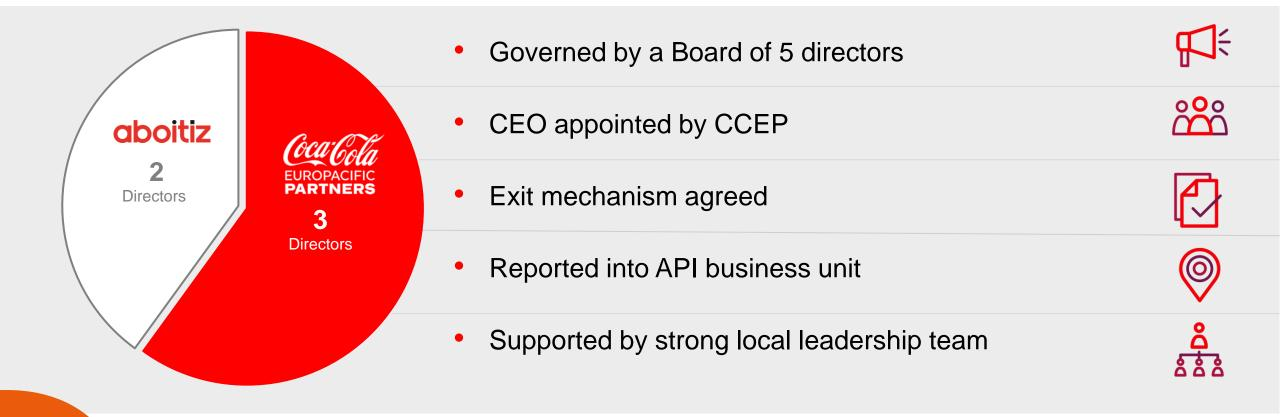
- Publicly listed (~\$5bn market cap) with large family ownership (>56%)
- Well respected business with >100 years experience across multiple sectors
- Solid focus on governance,
 & corporate & social responsibility
- Strong local connections

- Shared long-term investment mindset
- Knowledge of local market & cultural dynamics
- Heightens credibility with local stakeholders

Endorsed by The Coca-Cola Company

Strong & aligned governance plans





Next steps on the transaction

- Complete customary due diligence (well underway)
- Enter into definitive agreements with all parties
- Obtain regulatory approvals for the proposed joint acquisition
- Complete the transaction (expected around the end of FY23)

Updates to be provided in due course







E

Agenda

- Strong first half
- Proposed acquisition of Coca-Cola Beverages Philippines
- Closing remarks



• Q&A



Excitement ahead

Fantastic activation for the Women's World Cup



Exciting new flavours for Fanta & a reformulation for Sprite in Indonesia



Even more innovation for Monster





Continuing our future in ARTD with Jack & Coke



Boosting our presence in Sports with Powerade



Great summer campaigns for Costa



Closing remarks



Extremely pleased with our strong first half & to be raising our full year guidance Excited about adding a large & growing market to further diversify our footprint

Remain committed to shareholder value creation

 ✓ Proposed transaction accretive to earnings

✓ Modest impact

to leverage





Thank you Q&A



Investor Relations contacts

Sarah Willett Vice President Sarah.Willett@ccep.com



Awais Khan Associate Director Awais.Khan@ccep.com



Claire Copps Associate Director Claire.Copps@ccep.com



Upcoming events

1 November 2023: Q3 Trading update

Further information

Website: here

Factsheet: here

COCA COLA EUROPACIFIC PARTNERS

Key metrics

2022 Operational ¹	Europe –	API		Coca:Cola		2022	Furene		Dhilippingo
		Excluding Indonesia	Indonesia	Philippines	EUROPACIFIC PARTNERS (including proposed acquisition)	Financial ¹	Europe	API	Philippines
Markets ²	13	15	1	1	30	Revenue	€13.5bn	€3.8bn	\$1.7bn
Consumers	>300m	>30m	>270m	>100m	>700m	Volume (mUC)	2,631	669	650
Coolers	~0.9m	~0.1m	~0.3m	~0.1m	~1.4m	Revenue / Case ³	€5.14	€5.42	\$2.60
Plants	45	27	9	19	100				
Employees	~22k	~6k	~5k	~9k	~42k				

1. Data based on either 2022 CCEP Integrated Report (if related to CCEP) or management information. Average 2022 USD/PHP FX rate of 54.4

2. CCEP Europe: Spain, Portugal, Great Britain, France, Germany, Iceland, Belgium, Netherlands, Norway, Sweden, Andorra, Luxembourg & Monaco;

CCEP API: Australia, New Zealand, Indonesia, Papua New Guinea, Niue, Tuvalu, Nauru, Tonga, Kiribati, Vanuatu, Solomon Islands, Samoa, Fiji, Wallis & Futuna, Tokelau, Cooks Islands

3. Comparable & FX-neutral; Non-GAAP performance measure - refer to the Reconciliation & definition of alternative performance measures at the beginning of this presentation for further detail

